

MONTHLY MEMBERSHIP PROGRESS REPORT

District 201Q1

Results as of: 9/30/2014




		Clubs			Members					
	RESUI	TS FOR 2014-2015			RESULTS FOR 2014-2015					
QUARTER	NEW CLUB GOAL	NEW CLUBS	DROPPED CLUBS	NET GAIN/LOSS	QUARTER	NEW MEMBER GOAL	CHARTER AND NEW MEMBERS ADDED	DROPPED MEMBERS	NET GAIN/LOSS	
JULY/AUG/SEPT	1	0	1	-1	JULY/AUG/SEPT	38	70	49	21	
OCT/NOV/DEC	1	0	0	0	OCT/NOV/DEC	8	0	0	0	
JAN/FEB/MAR	0	0	0	0	JAN/FEB/MAR	5	0	0	0	
APR/MAY/JUNE	0	0	0	0	APR/MAY/JUNE	10	0	0	0	

GOALS AND ACTUAL NEW CLUBS CUMULATIVE

DEC

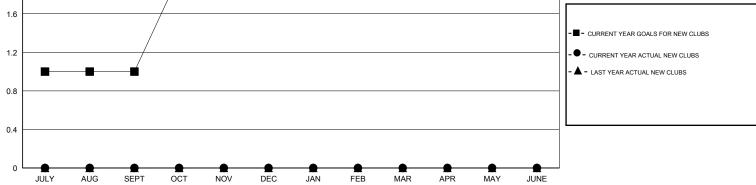
JAN

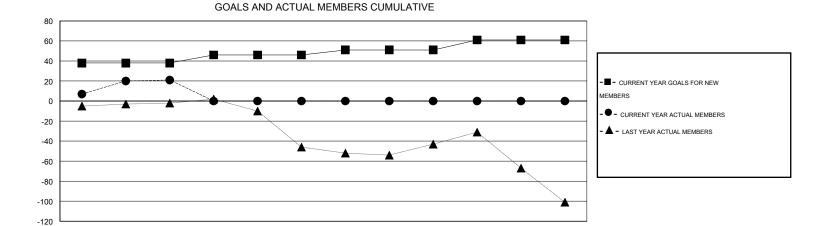


APR

MAY

JUNE





DROPPED CLUBS: 1		33 CLUBS OF 84 ADDED 1 OR MORE NEW MEMBERS	GENDER DISTRIBUTION MALE 1,177 (61.43%) FEMALE 739 (38.57%)		
DROPPED MEMBERS			LIVIALL	(
DECEASED CLUB CANCELLED OTHER	6 0 43	CLICK HERE FOR HEALTH ASSESSMENT DATA	FAMILY UNIT MEMBERS HEAD OF HOUSEHOLD		470 231 239
TOTAL	49		NON-HEAD OF HOUSEHOLD		

FEB

MAR

JULY

AUG

SEPT

OCT

NOV